TGD 2015

The Agricultural Engine. 240 – 500 kW | 322 – 670 hp at 1900/2100 rpm





Engine description

Cooling system: Liquid cooling.

Crankcase: Crankcase of grey cast iron with wet liners.

Crankcase breather: Closed-circuit system, vacuum-controlled.

Cylinder head: Individual cylinder heads of grey cast iron of crossflow design.

Valve arrangement/

timing: Overhead valves in cylinder head, four-valve technology, actuated via tappets, pushrods

and rocker arms, driven by gears and central camshaft.

Turbocharging: One turbocharger and charge-air cooler.

Piston: Three-ring pistons.

Piston cooling: Oil-cooled with spray nozzles.

Connecting rod: Drop-forged steel rod with trapezoidal piston pin support.

Crankshaft: Drop-forged steel crankshaft with bolted counterweights.

Main and

big end bearings: Tri-metal plain bearings.

Camshaft: Steel camshaft.

Lubrication system: Forced-feed circulation lubrication with gear pump.

Engine oil cooler: integrated.

Lubricating oil filter: Paper-type microfilter as replaceable cartridge, full-flow filter.

Injection pump/

governor: DEUTZ MV-system. Single injection pumps (pump-line-nozzle) with electronic governing.

Fuel lift pump: Mechanical gear pump.

Injector: 5-hole nozzle, central arrangement.

Fuel filter: Replaceable cartridge.

Alternator: Three-phase alternator, 28 V / 55 A.

Starter motor: 24 V / 5.4 kW.

Heating system: Optional connection for cab heating to engine cooling circuit.

Characteristics

Engine in 90° V-version, turbocharging and charge-air cooling, four-valve technology | Extremely compact, powerful and with high power/volume ratio | Fuel injection system controlled by electronic solenoid valve | Tried and tested technology with acoustically optimized components

Your benefits


- High application performance, availability and reliability by using tried-and-tested technology with high power-tovolume-ratio.
- The modern electronic injection system ensures low fuel consumption and therefore high operating economy.
- Low noise emissions, smooth running characteristics and durability result from tried-and-tested technology.
- The compact 2015 engine saves installation space and thus reduces installation cost.
- The 2015 meets exhaust emission regulations 2004/26/EU, Step III A as well as US-EPA Tier 3 for mobile machinery.

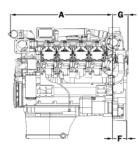
Engine model		TCD 2015 V6	TCD 2015 V8
Number of cylinders		6	8
Bore/stroke	mm inch	132/145 5.19/5.71	132/145 5.19/5.71
Swept volume	I cu inch	11.91 726	15.9 970
Rated speed	rpm	2100	2100
Minimum idle speed	rpm	600	600
Mean piston speed	m/s ft/m	10.15 1998	10.15 1998

EU Stage III A / US-EPA Tier 3 power ratings for mobile machines¹⁾

•	. •				
Power output to ISO 14396	kW hp	360 482	500 670		
Engine speed	rpm	1900	1900 19.9 275		
Mean effective pressure	bar psi	19.1 276			
Max. torque	Nm ft-lb	2080 1535	2890 2132		
at engine speed	rpm	1300	1400		
Engine speed	rpm	2100	2100		
Power output ¹⁾	kW hp	360 482	500 670		
Mean effective pressure	bar psi	17.2 246	18.0 261		
Max. torque	Nm ft-lb	2080 1535	2890 2132		
at engine speed	rpm	1300	1400		
Specific fuel consumption ²⁾	g/kWh lb/hph	202 0.33	208 0.34		
Weight acc. to DIN 70020, Part	$7A^{3)}$ kg lbs	850 1873	1160 2557		

Dimensions		Α	В	С	D	Ε	F	G
TCD 2015 V6	mm	814	462	1150	665	940	143	200
	inch	32	18	45	26	37	6	8
TCD 2015 V8	mm	1044	462	1150	690	940	143	159
	inch	41	18	45	27	37	5.6	6.3





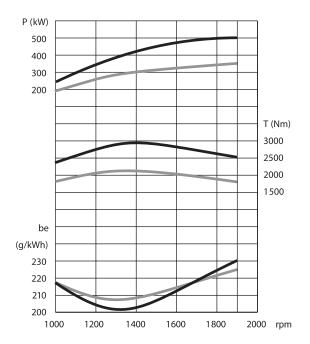
¹⁾ Power ratings without cooling system.

At optimal operating point without cooling system, based on diesel fuel with a specific gravity of 0.835 kg/dm³ at 15° C (6.96lb/US gallon at 60° F).

Without starter/generator, however with flywheel, flywheel housing, lube oil and cooling system.

Standard engines

Engines TCD 2015 V6 | TCD 2015 V8



Engines TCD 2015 V6 | TCD 2015 V8

